

DESCRIPTION

Component cabinets are constructed on a frame of square tubes which are then clad with profiled Aluzinc sheets. The component cabinet is supplied ready to use with a padlock and can be customized according to the client's wishes.

MATERIALS

Frame: Sq.tube frame 25x25x2 mm. Sides: Aluzinc sheet, 1.25 mm. Roof: Aluzinc sheet, 1.25 mm. Foundation: Plate 3 mm. FU moisture barrier: Plate 3 mm.

COLOUR

Is supplied painted, using textured URKI-TEXT paint (standard) in the color of your choice from the RAL color chart.

STANDARD SURFACE TREATMENT

Frame, foundation and FU protection: Hot dip galvanized zinc as per DS/ EN 1461 Sides and roof: Aluzinc sheets as per DS/EN 10364 Exterior cabinet paint: C4-H as per DS/EN 12944.

OPTIONS

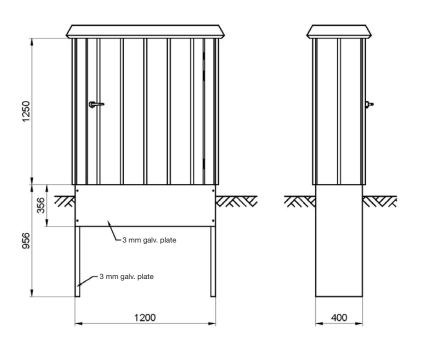
Painting of cabinet exterior: C5-H as per DS/EN 12944 Foundation painted to IM3 as per DS/EN12944.

COMPONENT CABINET - TYPE 800

			EXTERIC	EXTERIOR DIMENSIONS MM		INTERIOR DIMENSIONS MM			ASSEMBLY PLATE	
TYPE	ITEM NO.	DESCRIPTION	w	D	н	w	D	н	W	н
800	64120030-1	CABINET	850	450	1400	750	325	1200		
	64190408	FOUNDATION	795	395						
		DOOR OPENING	560		1150					

750 1200







Component cabinets are constructed on a frame of square tubes which are then clad with profiled Aluzinc sheets. The component cabinet is supplied ready to use with a padlock and can be customized according to the client's wishes.

MATERIALS

Frame: Sq.tube frame 25x25x2 mm. Sides: Aluzinc sheet, 1.25 mm. Roof: Aluzinc sheet, 1.25 mm. Foundation: Plate 3 mm. FU moisture barrier: Plate 3 mm.

COLOUR


Is supplied painted, using textured URKI-TEXT paint (standard) in the color of your choice from the RAL color chart.

STANDARD SURFACE TREATMENT

Frame, foundation and FU protection: Hot dip galvanized zinc as per DS/ EN 1461 Sides and roof: Aluzinc sheets as per DS/EN 10364 Exterior cabinet paint: C4-H as per DS/EN 12944.

OPTIONS

Painting of cabinet exterior: C5-H as per DS/EN 12944 Foundation painted to IM3 as per DS/EN12944.

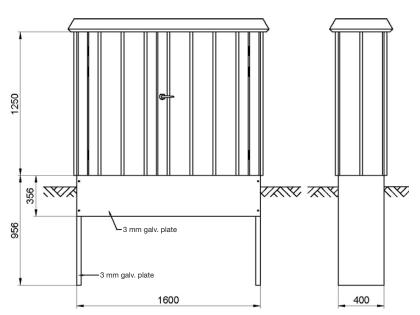


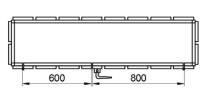
COMPONENT CABINET - TYPE 1200

			EXTERIC	EXTERIOR DIMENSIONS MM		INTERIOR DIMENSIONS MM			ASSEMBLY PLATE	
TYPE	ITEM NO.	DESCRIPTION	W	D	н	W	D	н	W	н
1200	64190412-1	CABINET	1250	450	1400	1150	325	1200		
	64190412	FOUNDATION	1195	395						
		DOOR OPENING	960		1150					

1150 1200







DESCRIPTION

Component cabinets are constructed on a frame of square tubes which are then clad with profiled Aluzinc sheets. The component cabinet is supplied ready to use with a padlock and can be customized according to the client's wishes.

MATERIALS

Frame: Sq.tube frame 25x25x2 mm. Sides: Aluzinc sheet, 1.25 mm. Roof: Aluzinc sheet, 1.25 mm. Foundation: Plate 3 mm. FU moisture barrier: Plate 3 mm.

COLOUR

Is supplied painted, using textured URKI-TEXT paint (standard) in the color of your choice from the RAL color chart.

STANDARD SURFACE TREATMENT

Frame, foundation and FU protection: Hot dip galvanized zinc as per DS/ EN 1461 Sides and roof: Aluzinc sheets as per DS/EN 10364

Exterior cabinet paint: C4-H as per DS/EN 12944.

OPTIONS

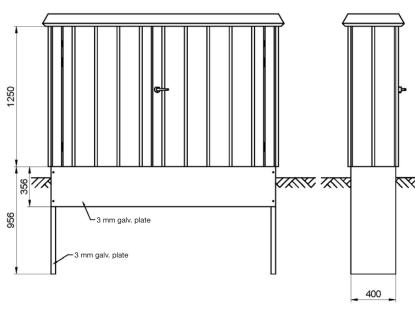
Painting of cabinet exterior: C5-H as per DS/EN 12944 Foundation painted to IM3 as per DS/EN12944.

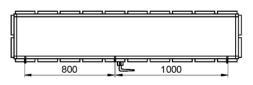
COMPONENT CABINET - TYPE 1600

			EXTERIC	EXTERIOR DIMENSIONS MM		INTERIOR DIMENSIONS MM			ASSEMBLY PLATE	
TYPE	ITEM NO.	DESCRIPTION	w	D	н	w	D	н	w	н
1600	64120010-1	CABINET	1650	450	1400	1550	325	1200		
	64190416	FOUNDATION	1595	395						
		DOOR OPENING	1360		1150					

1550 1200







DESCRIPTION

Component cabinets are constructed on a frame of square tubes which are then clad with profiled Aluzinc sheets. The component cabinet is supplied ready to use with a padlock and can be customized according to the client's wishes.

MATERIALS

Frame: Sq.tube frame 25x25x2 mm. Sides: Aluzinc sheet, 1.25 mm. Roof: Aluzinc sheet, 1.25 mm. Foundation: Plate 3 mm. FU moisture barrier: Plate 3 mm.

Is supplied painted, using textured URKI-TEXT paint (standard) in the color of your choice from the RAL color chart.

STANDARD SURFACE TREATMENT

Frame, foundation and FU protection: Hot dip galvanized zinc as per DS/ EN 1461 Sides and roof: Aluzinc sheets as per DS/EN 10364

Exterior cabinet paint: C4-H as per DS/EN 12944.

OPTIONS

Painting of cabinet exterior: C5-H as per DS/EN 12944 Foundation painted to IM3 as per DS/EN12944.

COMPONENT CABINET - TYPE 2000

			EXTERIC	EXTERIOR DIMENSIONS MM		INTERIOR DIMENSIONS MM			ASSEMBLY PLATE	
TYPE	ITEM NO.	DESCRIPTION	w	D	н	w	D	н	w	н
2000	64120070-1	CABINET	2050	450	1400	1950	325	1200		
	64190420	FOUNDATION	1995	395						
		DOOR OPENING	1760		1150					

1950 1200